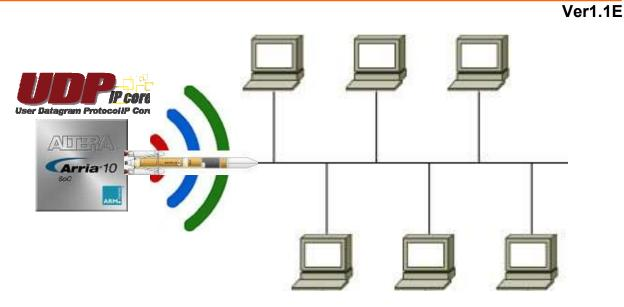


UDP10G-IP Introduction (Intel)



### Super UDP Speed by hard-wired IP-Core

26-Mar-19

Design Gateway

Agenda

Page 1





- Merit and demerit of UDP protocol
  UDP10G-IP core overview
- UDP10G-IP core description
  - Initialization
  - High-speed transmit
  - High-speed reception
- User I/F, Buffer size parameterization
- Reference design
- Resource usage and real performance
- Application example



Page 2



## Merit and demerit of UDP protocol

- Merit
  - High-speed and low-latency by minimum overhead
  - Supports 1-to-N multicast and 1-to-All broadcast
  - Suitable for real-time application such as VOD system

#### • Demerit

- No ACK/retransmit, so data reliability is not guaranteed
- If reliability is necessary, application layer must support it

26-Mar-19

Design Gateway

Page 3

D•G



Problem in performance and latency

#### - CPU resource consumption by UDP packet building

- Check-sum calculation
- Concatenate header and transmit data



- Bandwidth is not stable due to firmware process
- The problem gets even worse with full duplex
  - CPU needs to process time sharing between Tx&Rx
  - Bandwidth and latency further drops
  - Fatal problem for real time application

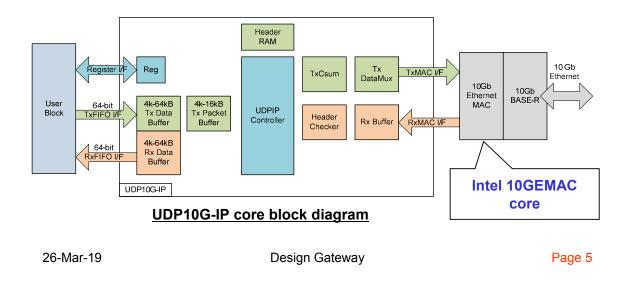
### UDP10G-IP core can provide ideal solution!







- Fully hard-wired UDP control for both Tx and Rx
- Inserts between user logic and Intel 10GEMAC module
- Supports Full Duplex communication





# 

Arria 10

# UDP10G-IP core Advantage 1

#### Fully hard-wired UDP protocol control

- Possible to build CPU-less network system
- Zero load for CPU
- Support all of Tx only, Rx only, and full-duplex
  - More than 1200MByte/sec real performance
- Can even keep some data reliability
  - Tx: Calculate check sum and build header automatically
  - Rx: Discard received Packet if check sum does not match



# ິພືDP10G-IP core Advantage 2

### Selectable data buffer size

- Selectable buffer size of memory usage vs. performance
- Supports IP fragment packet reception
  - Receive IP fragment packet when packet order is correct

### Reference design on Intel evaluation board

- Full Quartusll project for standard Intel board
- Free sof-file for evaluation before purchase
- All source code (except IP-core) in design project



Provided by IP-core customization service

26-Mar-19

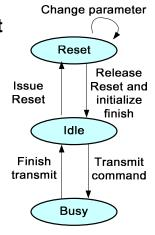
Design Gateway

Page 7



# **UDP10G-IP core Operation**

- Set parameter (IP-adr&MAC-adr, etc) during Reset
- Release Reset then initialize including ARP
- Idle state after initialization finish, wait command
- Tx operation starts by user command
- Rx operates at any time except Reset state (Accepts all Rx packet if parameter match)
- Tx and Rx operates individually (full duplex)
- If want change parameter, move to Reset state (transfer/packet length can change except Busy)

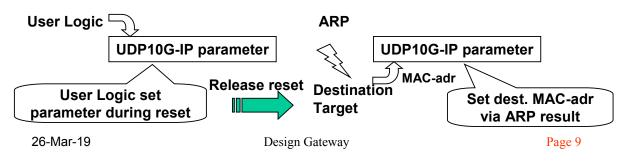


#### State Diagram



### • Set parameter to UDP10G-IP

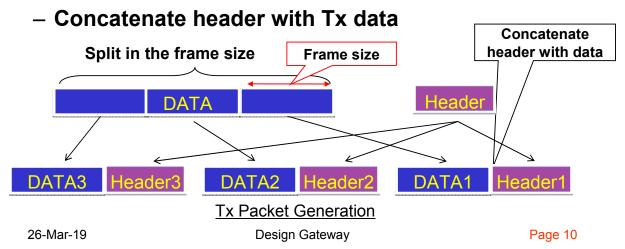
- User logic can set parameter during UDP10G-IP reset
- Set IP address, MAC address, and Port number
- Release reset after parameter setting finish
- UDP10G-IP executes ARP after reset release
  - Issue ARP to destination target when Client mode
  - Wait ARP reception when Server mode





# High-Speed Tx

- Tx Packet Generation
  - User Logic writes Tx data to TxFIFO
  - Split Tx data in the frame size
  - Calculate check sum and set to the header



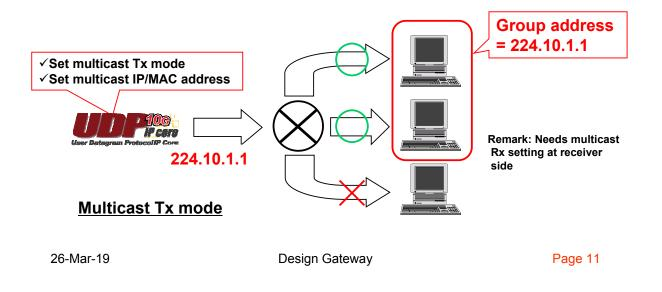




### Multicast/Broadcast High-Speed Tx (optional)

### Multicast/broadcast Tx via customization

- Suppress automatic ARP execution
- Set multicast IP/MAC address from user logic





# High-Speed Rx

Rx packet header check

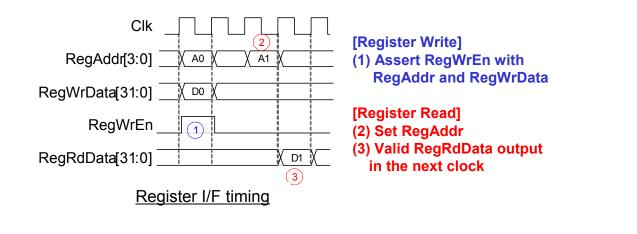


- Verify all of MAC, IP, and UDP header
- Receive IP fragment packet when order is correct
- Check sum calculation and verification
  - Calculate check sum in received packet
  - Verify calculated value with header value
  - When mismatch, packet data is discarded





- 3 types of Register I/F, Tx FIFO I/F, and Rx FIFO I/F •
  - Register I/F for initial parameter setting and Tx/Rx command
  - Tx FIFO I/F and Rx FIFO I/F is standard FIFO interface

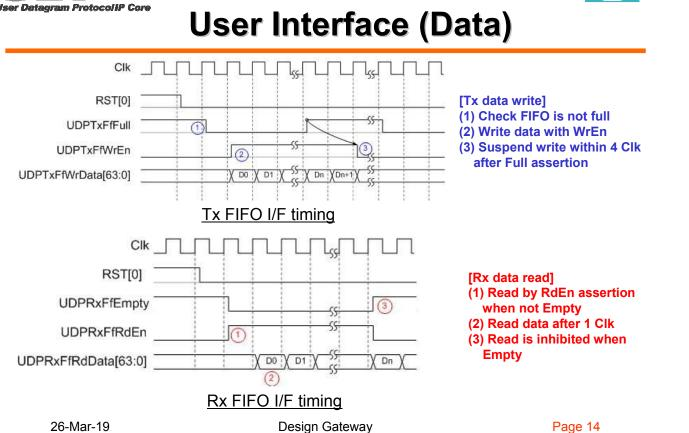


**Design Gateway** 

Page 13

26-Mar-19









#### • Parameterized 3 types of data buffer

- (1) Tx Data Buffer: 4KByte 64KByte
- (2) Tx Packet Buffer: 4KByte 16KByte
- (3) Rx Data Buffer: 4KByte 64KByte
- User can optimize resource usage and performance

Generic Name	Range	Description
TxBufBitWidth	9-13	Set Tx data buffer size in address bit width When set to 9, size is 4KByte, when 13, 64KByte for example.
TxPacBitWidth	9-11	Set Tx packet buffer size in address bit width When set to 9, size is 4KByte, when 11, 16KByte for example
RxBufBitWidth	9-13	Set Rx data buffer size in address bit width When set to 9, size is 4KByte, when 13, 64KByte for example.

#### Buffer size is selectable by parameterization

26-Mar-19

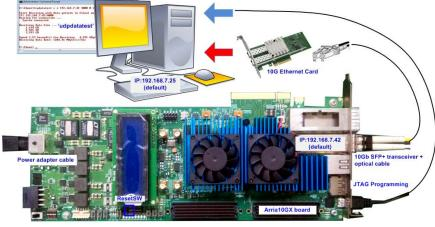
Design Gateway

Page 15



# Free SOF File for Evaluation

- SOF file for evaluation with Intel standard board
  - Support both Half-Duplex and Full-Duplex operation
  - Measure transfer speed performance and data reliability

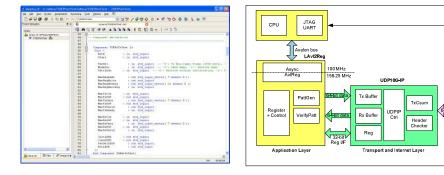


#### Evaluation environment for Intel board



#### Quartus design project for real operation

- Implemented into standard Intel board for each device family
- IP-core deliverables include design of evaluation sof file
- All source code (except IP-core) included in full project



Quartus/Qsys project in package

Reference design block diagram

26-Mar-19

Design Gateway

Page 17

192168.7.25

10G 10BAS

Phy Lave

192168.7.42



- Quartus project is attached to UDP10G-IP package
- Full source code (VHDL) except IP core
- Can save user system development duration
  - Confirm real board operation by original reference design.
  - Then modify a little to approach final user product.
  - Check real operation in each modification step.



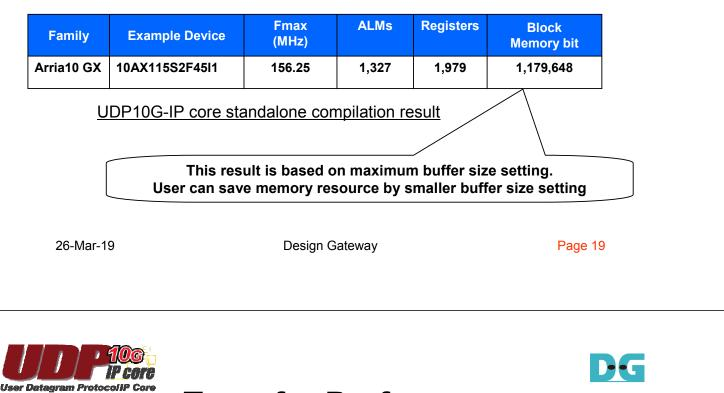
Short-term development is possible without big turn back



### UDP10G-IP core standalone resource usage

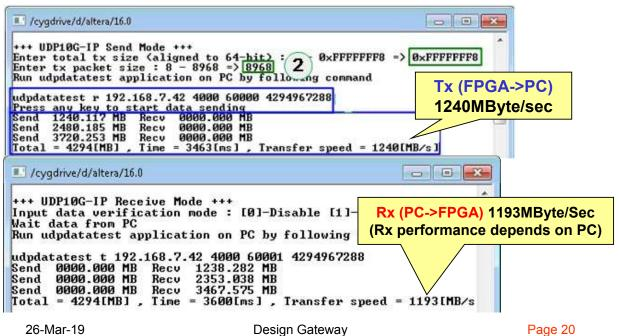
- Condition = Maximum buffer setting

(TxDataBuf=RxDataBuf=64KB, TxPacketBuf=16KB)



### **Transfer Performance**

### Real performance in data Tx and data Rx





# **UDP10G-IP** Application

### Video-on-Demand via Broadcast

- Stream video transmission in real time
- Requires minimum overhead and latency
- UDP10G-IP provides best solution

### Real time Online game

 Full duplex of game data download and user operation data upload

**Design Gateway** 

- Very low latency required for realistic game
- UDP10G-IP can cover full duplex within minimum latency





Page 21

26-Mar-19

User Datagram ProtocoliP Core



### For more detail

• Detailed documents available on the web site

http://www.dgway.com/UDP10G-IP\_A\_E.html

- Contact
  - Design Gateway Co,. Ltd.
  - E-mail :

ip-sales@design-gateway.com

- FAX : +66-2-261-2290







Page 22







# **Revision History**

Rev.	Date	Description
1.0E	7-Dec-2017 English version initial release	
1.1E	26-Mar-2019	Added multicast/broadcast Tx feature customization

26-Mar-19

Design Gateway

Page 23